AC/DC AND DC/DC CONVERTERS

				Nominal				
Series	Power	Case size	Single/ Dual	1:1 Range	2:1 Range	4:1 Range	features	
REM1	1W	SIP7	S	3.3 / 5 / 12 / 15			low cost	
REM2	2W	SIP8	S+D	3.3 / 5 / 12 / 15 / 24			low cost	
REM3	3W	DIP24	S+D		5 / 12 / 24 / 48	24 / 48	5kVAC isolation	
REM3.5E	3.5W	DIP24/SMD	S+D		5 / 12 / 24 / 48		low cost	
REM5E	5W	DIP24/SMD	S+D		5 / 12 / 24 / 48		low cost	
REM6	6W	DIP24	S+D		5 / 12 / 24 / 48	24 / 48	5kVAC isolation	
REM6E	6W	SIP24/SMD	S+D		12 / 24 / 48		low cost	
REM10	10W	DIP24	S+D		5 / 12 / 24 / 48	24 / 48	5kVAC isolation	
REM15	15W	1.6"x1"	S+D			24 / 48	5kVAC isolation	
REM20	20W	1.6"x1"	S+D			24 / 48	5kVAC isolation	
REM30	30W	2"x1"	S+D			24 / 48	5kVAC isolation	
	LILYCSA/JEC/EN 60601 1 2rd Edition modical safety cortified EN 60601 1 2 4th Edition modical							

Norms/Standards

UL/CSA/IEC/EN 60601-1 3rd Edition medical safety certified, EN 60601-1-2 4th Edition medical EMC compliant with external filter, 2 MOPP/2MOOP with 250V AC working voltage, <8mm creepage/clearance, low leakage current

EMC compliant, 2 MOPP/2MOOP with 250V AC working voltage, <8mm creepage/clearance,

Series	Power	Case size	Single/ Dual	AC input range	DC output	features
RACM18	18W	Ø53 x 24.5mm	S	90-264VAC	5 / 12 / 24	wired (IP65) or PCB-mount**
RACM30	30W	Ø53 x 24.5mm	S	90-264VAC	12 / 24	wired (IP65) or PCB-mount**
RACM40	40W	3" x 2"	S	90-264VAC	5 / 12 / 15 / 24 / 48	open frame or enclosed**
RACM65	65W	3" x 2"	S	90-264VAC	5 / 12 / 15 / 24 / 48	open frame or enclosed**
RACM100	100W	3" x 2"	S	90-264VAC	12 / 15 / 24 / 48	open frame or enclosed**
RACM230	230W	4" x 2"	S	90-264VAC	12 / 24 / 36 / 48 / 54	open frame or enclosed*,**
RACM550	550W	5" x 3"	S	90-264VAC	24 / 36 / 48 / 54	open frame*
RACM1200	1200W	9" x 3.8"	S	85-264VAC	24 / 48	enclosed*
Norms/Stan	dards	UL/CSA/IEC/EN 60601-1 3rd Edition medical safety certified, EN 60601-1-2 4th Edition medical				


low leakage current, CE Marked.

DC/DC, AC/DC, DC/AC SOLUTIONS

Rating	MIN	MAX	MIN	MAX
Input voltage			Output powe	er
AC/DC	24V	400V	10W	3kW
DC/DC	7V	800V	10W	3kW
DC/AC	14V	400V		
Specifications				
Output voltage	3.3V	200V		
Output current		250A		
Operating-storage temp	-40°C	+60°C		
Efficiency		up to 92%		
Power density		700 (W/liter)		
Mechanical features				
Open card				
Closed box				
19" rack module				
Connecting interfaces				
Screw connectors				
DIN 41612 connectors				
Wired connectors (MOLEX)				
Spring connectors (WAGO)				
D-SUB connectors				
Norms/Standards	EN60601	EN6100-6-3	EN61000-6-2	

(* class I, **class II)

POWER SUPPLIES FOR DISTRIBUTED POWER ARCHITECTURE





RECOM Electronic GmbH & Co. KG

Carl-Ulrich-Straße 4 63263 Neu-Isenburg GERMANY Phone: +49 6102 88381-0 info@recom-power.com

RECOM Asia Pte. Ltd

120 Lower Delta Road, #10-03/04 Cendex Centre, SINGAPORE 169208 Phone: +65 6276 8795 enquiry@recom-power.com

RECOM Power, Inc.

6870 W 52nd Ave, Suite 125 ARVADA, CO 80002 Phone: +1 720 386 0400 admin@recom-power.com techsupport@recom-power.com







Today's medical applications have strict regulatory requirements in both hospital and non-hospital environments. We specifically designed our cost-effective DC/DC and AC/DC power supplies to meet them without compromise. All our medical grade converters are fully tested drop-in products.

MEDICAL FEATURES

- 1:1, 2:1 or 4:1 input voltage range (DC/DC)
- UL/IEC/EN60601 3rd Ed. certified with CB report
- No additional components needed
- for normal operation

- Built-in EN55022 Class A filter
- Reinforced isolation
- 2 x MOPP
- Low leakage current









HIGH-GRADE MEDICAL DC/DC CONVERTERS

RECOM's 3W - 30W medical grade regulated and unregulated DC/DC converters feature 250VAC working voltage, up to 5kVAC/1min reinforced isolation and low $2\mu A$ leakage. An optional external control pin brings standby consumption down to 12.5mW.

Products: REM3, REM6, REM10, REM15, REM20, REM30

COST EFFECTIVE MEDICAL DC/DC CONVERTERS

Reinforced isolation provides an additional level of safety beyond the standard functional isolation to comply with the medical safety standard UL/IEC/EN60601-1 3rd Ed. Due to an innovative design, RECOM offers low power DC/DC converters in compact packages with up to 10kVDC isolation.

Products: REM1, REM2, RxxPxx/R, REM3.5E, REM5E, REM6E

MAIN APPLICATIONS:

- Clinical medical equipment
- Home health care equipment
- High voltage monitoring systems



MEDICAL-GRADE AC/DC CONVERTERS

RECOM's RACM series are highly efficient 18W to 1200W AC/DC power supplies with 2 x MOPP safety approval for mains-powered medical applications. These enclosed power supplies have universal AC input voltage, 4kVAC isolation, low standby consumption, active PFC (>0.95) and do not require a minimum load.

Products: RACM series

AC/DC AND DC/DC PRODUCTS FOR MEDICAL APPLICATIONS

POWER CONTROL SYSTEMS propose a wide range of power supplies for electromedical appliances for analysis labs and with characteristics that are suitable for the contact with the patient, highly insulated and with a low leakage current. Conformity with the standards of the sector. Markings and approvals on.

BROAD RANGE OF AC/DC AND DC/DC PSU

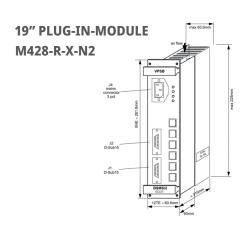
- Single output and multi-output versions available
- High efficiency
- Low ripple and noise
- UL recognized, IMQ approved, CSA certified versions



MAIN APPLICATIONS:

- Transport Railway applications
- Telecom applications
- Military applications
- Medical applications
- Industrial applications

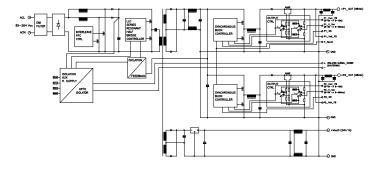
OUR PRODUCTS:



M428-R-X-N2

- @ Drift
- 500ppm/°C for current feedback signal
- 50ppm/°C for output voltage regulation
- EMI Filter

- Short circuit protection constant current
- Overvoltage protection at Vout+25% typ
- Medical compliant

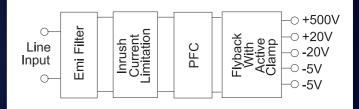


POWER SUPPLY M129-R-X




M129-R-X

- Multiple DC Output
- 117Wmax, 100 240V
- AC Input Convection Cooled
- Mains Frequency 50/60Hz
- Inrush Current Limitation<25Apk
- Medical Compliant



POWER SUPPLY S126-CK-CBX-1

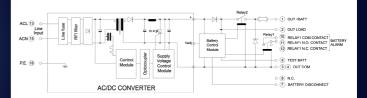
POWER SUPPLY SA609-X-N2



S126-CK-CBX -1

- Single output AC/DC
- 138Wmax, 90÷264
- AC input
- Single DC output

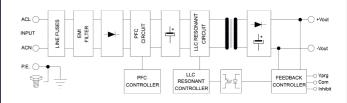
- Frequency 50/60Hz
- Input inrush current protection
- Medical compliant



SA609-X-N2

- Single output AC/DC
- 600Wmax, 100÷240
- AC input
- Single DC output

- Frequency 47/63Hz
- Input inrush current protection
- Medical compliant



POWER SUPPLY M269-C-X-2

M269-C-X-2

- Multi outputs AC/DC
- 334Wmax, 85÷264
- AC input
- Multi DC outputs

- Frequency 47/63Hz
- Input inrush current protection
- Medical compliant

